

Microsoft Licensing Self-Service Portal

Instructional Guide

Content

- Invitation and Access
- Portal Landing Page
- My Services: Viewing Subscriptions
- My Services: Editing Subscriptions
- My Services: Change Log and Future Changes
- My Usage Data: Azure Consumption
- My Licenses: Tenant-wide Subscriptions
- Support Path



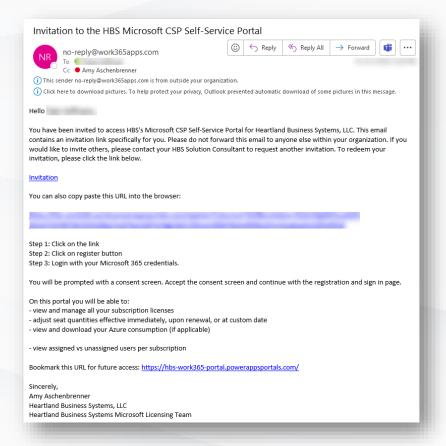


Invitation and Access

Request individual access via <u>HBS</u> Microsoft CSP Self-Service Portal

- Repeat the request to grant access to more individuals within your organization
- Within 2-3 business days, you will receive a plain text email invitation unique to you
- Redeem the invitation using your Azure Active Directory / Entra ID Credentials

Contact your HBS Solutions Consultant for assistance.

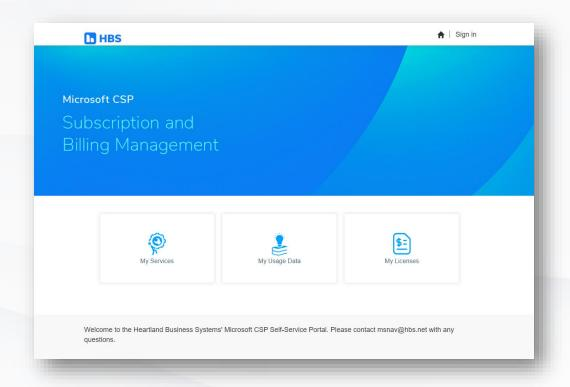




Portal Landing Page

HBS Microsoft CSP Landing Page

Request access by following steps on the previous slide.





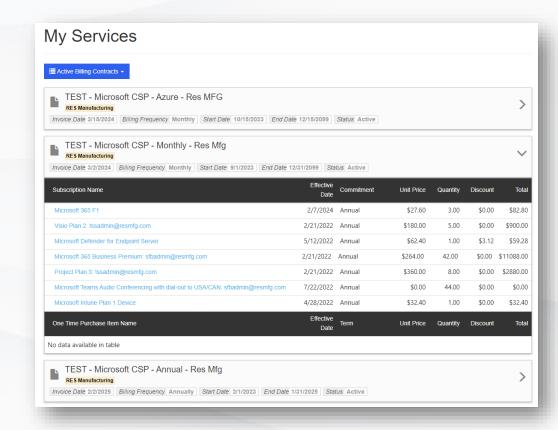
My Services: Viewing Subscriptions

The "My Services" section allows you to view all subscriptions managed by HBS.

Subscriptions are group based on the following criteria:

- Monthly billed, seat-based subscriptions and / or reserved instances
- Monthly billed pay-as-you go Azure consumption
- Annually billed seat-based subscriptions

One-time billed subscriptions may be found in any grouping.



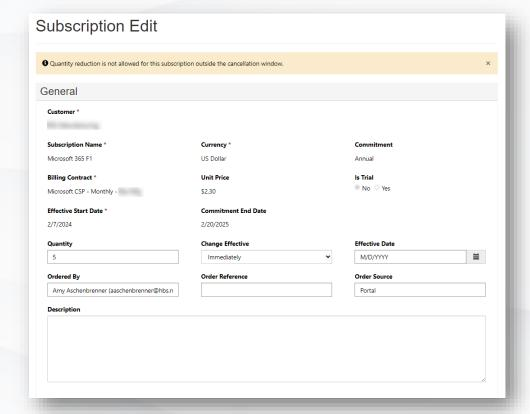


My Services: Editing Subscriptions

Steps to Modify Subscriptions:

- 1. Select Subscription: Choose from the previous view.
- 2. Enter Quantity: Type the desired quantity.
 - Reductions are only allowed within the first 7 days of the subscription term.
- 3. Effective Date Options:
 - Immediately
 - Upon Commitment End Date
 - Custom Effective Data
- 4. Submit Changes: Click Submit to apply changes immediately.

Note: Order Reference and Description fields will not appear on the invoice.



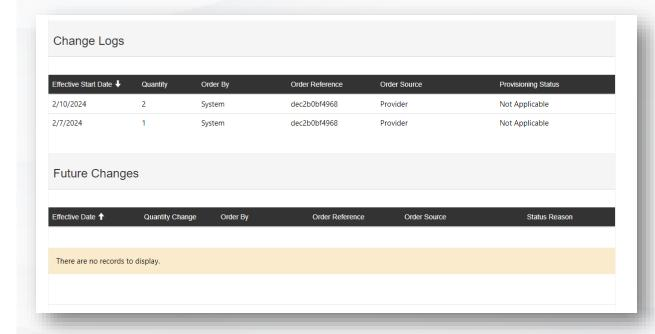


My Services: Change Log and Future Changes

To view a list of historic changes, see "Change Logs"

To view a list of scheduled changes, see "Future Changes"

Note: "System" order indicates changes by HBS using partner-only tools.



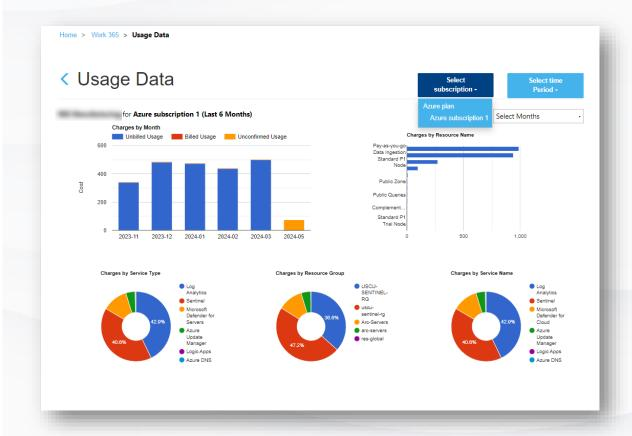


My Usage: Azure Consumption

Azure Subscription Report Instructions:

- 1. Select Subscription: Use the "Select subscription" dropdown at the top.
- 2. Populate Data: Wait for the report to load consumption data.
 - Default View: Displays the last 6-months of invoice / consumption data.
 - Max View: Displays up to 12-months of data
 - Reserved Instances are not included. Check the "My Services" view for details.

Questions about your Azure consumption? Contact your HBS Solutions Consultant to connect with an HBS Azure Cloud Architect.

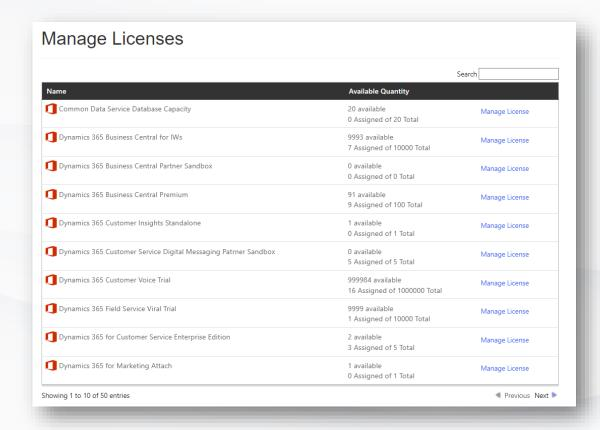




My Licenses: Tenant-wide Subscriptions

License Management Overview

- Displays all licenses associated with your
 Microsoft tenant, including those not managed by HBS.
- Click Manage Licenses to access the Microsoft 365 admin center for license administration (Admin permissions required. Contact IT for assistance)



Need Help? Email msnav@hbs.net (Not monitored 24/7)



Troubleshooting: "This page isn't responding"

The customer Self-Service page may become unresponsive due to outdated browser versions, excessive cache and cookies, or conflicting browser extensions.

Ways to resolve the issue:

Clear Cache and Cookies:

- 1. Open browser settings
- 2. Navigate to privacy / history
- 3. Clear cache and cookies
- 4. Restart the browser and try again

Update Your Browser:

- Ensure you have the latest browser version
- 2. Update if necessary
- 3. Restart the browser and try again

Check Network Connection:

- 1. Ensure a stable and fast internet connection
- 2. Restart your router or modem if needed

Try an Alternate Browser:

- 1. Use a different browser to access the page
- 2. Determine if the issue is browser-specific

Disable Browser Extensions:

- 1. Open browser settings
- 2. Got to extensions / add-ons
- 3. Disable all extensions
- 4. Restart the browser and try again
- 5. Re-enable extensions one by one to identify conflicts

Need Help? Email msnav@hbs.net (Not monitored 24/7)



Self-Service Portal Support Paths

Situation	Contact	Information to include in request
Unable to access portal; need invitation or new invitation	Request Access	N/A
Unable to modify seat quantity	HBS Microsoft Licensing Team msnav@hbs.net	 Name of license and desired seat count The team will adjust the quantity first, then troubleshoot the issue
Portal is down, technical bugs preventing use of portal	HBS Microsoft Licensing Team msnav@hbs.net	Screenshots and description of error
Net new subscription purchases	HBS Solutions Consultant	Name of license and quantity needed
Break-Fix Support for Microsoft related outage or technical issue	HBS Solutions Consultant, HBS Field Engineer, HBS CSP Help Desk (<u>cspsupport@hbs.net</u>)	Screenshots, description of the error, and best contact method





Microsoft Licensing Self-Service Portal

Thank you for choosing HBS as your Microsoft Licensing partner.